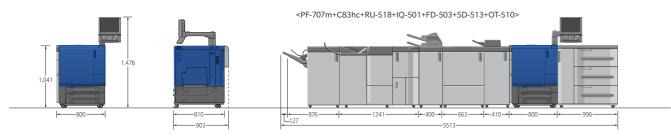
AccurioPress C83hc/C73hc General Specifications

		C83hc	C73hc	
Туре		Console type		
Colour support		Full colour (Wide colour gamut with high chroma toner)		
Output resolution		3,600 dpi (Equivalent) x 1,200 dpi		
Gradation		8 bit / 256 gradation		
CPU		Core i5 4570S 2.9GHz		
System memory		4GB		
Paper weight	Standard mode	62 gsm to 350 gsm (Auto duplex), (81 gsm to 350 gsm : Coated paper)		
	Banner printing mode	128 gsm to 256 gsm		
	Standard trays	62 gsm to 216 gsm, (62 gsm to 256 gsm: A4 or larger size)		
	Optional trays	62 gsm to 350 gsm (PF-707m, MB-506)		
		62 gsm to 300 gsm (MB-508, PF-602m, LU-202m, LU-202XL, LU-202XLm)		
Paper size	Standard mode	SRA3, A3, B4, SRA4, A4, SRA4S, A4S, B5S, A5S, 12" x 18", 11" x 17", 81/2" x 11"		
		Min. 139.7 mm x 182 mm to Max. 330.2 mm x 487.7 mm		
	Banner printing mode	Max. 330.2 mm x 1,300 mm (Max. 330.2 mm x 762 mm : Auto duplex)		
	Optional trays	100 mm x 148 mm to 330.2 mm x 487.7 mm (MB-506/MB-508), to 330.2 mm x 1,300 mm (with MK-740)		
		100 mm x 139.7 mm ^{*1} to 330.2 mm x 487.7 mm (PF-707m)		
		100 mm x 148 mm* ¹ to 330.2 mm x 487.7 mm (PF-602m, LU-202m)		
		100 mm x 148 mm* ¹ to 330.2 mm x 750 mm (LU-202XL), to 330.2 mm x 762 mm (LU-202XLm)		
Max. printing ar	ea	323 mm x 480 mm, (323 mm x 1,295 mm : Banner paper)		
Image loss		Top edge: 4.0 mm or less, Bottom edge: 3.0 mm or less, Right/Left edge: 3.0 mm or less		
Warm-up time		390 sec. or less (At room temperature)		
Print speed*2	A4 (Landscape)	81 ppm (Full colour/Monochrome)	71 ppm	
	A3	45 ppm (Full colour/Monochrome)	39 ppm	
Paper feeding capacity (80 gsm)		1,500 sheets (Standard tray), Max. 15,390 sheets (Standard tray + PF-707m x 3 units)		
Paper output capacity (80 gsm)		150 sheets (with optional output tray OT-511), Max. 10,000 sheets (LS-506 x 2 units)		
Power source		Metric: AC 220V to 240V, 25A, 50Hz/60Hz		
Power consumption (Main unit only)		Metric: Max. 6,000W		
Dimension		800 mm x 903 mm x 1,041 mm (Main body only)		
Space required		631 mm or more for front (for sliding out ADU unit), 200 mm or more from the rear duct, 100 mm or more for both sides		
Weight		Approx. 313 kg		

*1: with small size guide $\,$ *2: print speed may vary depend on paper type



AccurioPress C83hc/C73hc



Controllers for AccurioPress C83hc/C73hc

Controller	IC-605B	IC-313 ver.2.1	IC-417 ver.2.1
Туре	Built-in main unit(AIO)	Server	Built-in main unit
Manufactured by	KM	EFI	EFI
CPU	Intel Core i5 4570S 2.9GHz	Intel Core i5 4570S2.9GHz	Intel Pentium G4400 3.3GHz
Memory	12GB (IC-605B), 16GB (IC-605B+UK-104)	4GB	4GB
HDD	1TBx3 (IC-605),	1TB	500GB
	1TBx3+500GB (IC-605+UK-104*)		
System	Linux	Windows 10	Linux
PDL language	PostScript3 (CPSI3020), PDF Ver.1.7, TIFF	PostScript3 (CPSI3020), PDF Ver.1.7	PS3(CPSI3020), PDF Ver.1.7
	Ver.6compliant, PPML Ver.2.2, PCL5c	PPML Ver.3.0, APPEVer.4.4, PCL (5,6)	PCL (5,6) emulation
	compatible, PCL XL (PCL6 Ver.3) compatible	emulation	
	APPE Ver.4.2, PDF/VT Ver.2		
Supported protocol	TCP/IP, NetBEUI, IPP, WSD, SMB, Bonjour	TCP/IP, SNMP, IPP, FTP, SMB, Bonjour, LPR	TCP/IP, SNMP, IPP, FTP, SMB, Bonjour, LPR
Compatible OS	Windows 7, 8.1, 10, Windows Server 2008	Windows 7, 8.1, 10, Windows Server	Windows 7, 8.1, 10, Windows Server
	(R2), 2012 (R2), 2016 (incl. 64bit version)	2008R2, 2012/R2, 2016	2008R2, 2012/R2, 2016
	MacOSX 10.9-10.13	MacOSX 10.9-10.13	MacOSX 10.9-10.13
Driver	PSPlugin,PPD	PostScript3	PostScript3

Product appearance, configuration and/ or specifications are subject to change without notice.

Konica Minolta Business Solutions India Pvt. Ltd.:

Building no: 8, Tower -C, 10th Floor, DLF Cyber City, Phase 2, Gurugram, Haryana 122002, India Board No. +91-124-6652000 URL: www.konicaminolta.in | marcom@bin.konicaminolta.in







AccurioPress C83hc/C73hc

Full Colour Production Printing System

Superb Colour reproduction with high performance

New world of colour reproduction with enhanced performance. The wide colour gamut of AccurioPress C83hc/C73hc High Chroma Toner expands new printing business opportunities.



Superb colour reproduction

- Only one electro-photo system that reproduces colours close to sRGB that is never been reproduced with ordinary CMYK systems.
- By the selectable print mode, both of colours close to sRGB and colours closer to CMYK can be obtained with one system.



Automated adjustments

- Automated colour and registration adjustments enhances production time that directly hit to the profit by new optional Intelligent Quality Optimiser IQ-501.
- Real time colour and registration correction functions of IQ-501 promises to maintain the highest quality of print products.

High productivity

 High productivity (81ppm/A4)*/(71ppm/A4)**, high capacity paper handling and high spec finishing options for high volume printing.

*C83hc / **C73hc

AccurioPress C83hc/C73hc



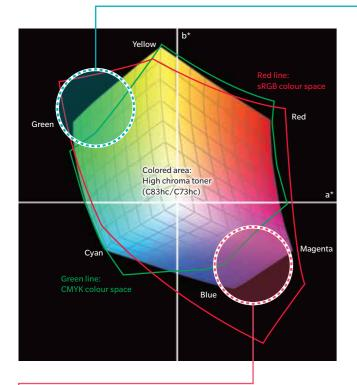
Excellent versatility

- Wide paper weight compatibility up to 350gsm.
- Excellent versatility with class leading banner printing, envelope printing and texture paper printing capabilities.

Power of colour reproduction

Colours seen on displays or images shot using a digital camera can express a wider colour gamut than CMYK used for ordinary printing. For this reason, because CMYK ink or toner has a narrow colour gamut of colours such as pink, purple and bright green, colours tend to become dull or muddy when printing RGB images. As the world's only printer that uses a new toner free of the restrictions imposed by the colour gamut of ordinary toners, AccurioPress C83hc/C73hc offers a solution to such problems.





Enhanced light blue/green

With combination of the wider colour gamut and higher L* value of high chroma cyan toner than that of CMYK toner, clear and bright colours can be maintained especially for bright blue and green. CMYK toner loses the colour when the toner amount is reduced to express the brightness or loses the brightness when the colour is tried to be maintained.





Actual printed images scanned by bizhub MFP. The difference between the two colours may not be seen or smaller when this document is printed with standard CMYK printer.

Enhanced pink/purple/magenta

By utilising high chroma magenta toner, vivid and clear pink and purple colours can be obtained.

The large colour difference between CMYK printing and RGB colours in monitor has been one of big weak point of CMYK printing systems. For example, flowers with pink or purple colour is always dull and muddy compare to colour expected. Graphic designer and illustrator sometimes have to give up to use these colour they want use.

High chroma toner get rid of the restrictions. The high L* value helps to create smooth and less graininess skin tone that is good for photo related applications.

Also, the vivid colour make possible to create eye-catching poster, POP and so on that makes big differentiation from other printers.



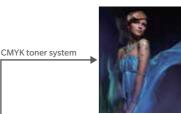
Actual printed images scanned by bizhub MFP.



With "Saturation mode" of AccurioPress C83hc/C73hc, the maximum colour space of high chroma toner is utilised and customer can experience the new world of colour reproduction that has never realised with ordinary CMYK systems. Of course, C83hc/C73hc can print with ordinary CMYK colours with "Standard mode" because the high chroma toner covers most of colour space of CMYK toner. So, the customer can make print products with normal CMYK colour or high chroma colour with one system.



Original





AccurioPress C83hc

mode


Saturatio



RGB images Image files taken with digital camera, Studio photo, CG, Illustration, Office documents, etc.













AccurioPress C83hc/C73hc

CMYK toner system



Print results

CMYK toner

"Standard mode" for RGB image

The colours outside of CMYK colour space is narrowed to colours that CMYK toner can reproduce. Some highly saturated colours are not reproduced and lost.

High chroma toner (C83hc/C73hc)

"Standard mode"

The printed colours are close to result printed with CMYK toner. However, light blue, green and pink areas are more vivid and clearer than that produced by CMYK toner.

High chroma toner (C83hc/C73hc)

"Saturation mode"

With "Saturation mode", maximum colour space of the high chroma toner is utilised. The colours are more brilliant, clear and impactful.

High chroma toner (C83hc/C73hc)

"Soft mode" (IC-605 only)

"Soft mode" is provided to improve reproducibility for shadow area, when the quality is not satisfied.

CMYK toner

"CMYK profile" (ex. Japan Color)

Normal CMYK colour.

High chroma toner (C83hc)

"CMYK profile" (ex. Japan Color)

Normal CMYK colour. The quality is very close to that of CMYK toner.

Applications

By utilising the wider colour gamut, colours closer to RGB can be obtained. That is good for studio photo, photo book, nature photo, illustration, CG, web to print and so on. The printed image will be more natural and impressive compare to image that is created with ordinary CMYK system. The expansion of spot colour reproduction is useful for printings with company logo colours and the vivid and strong colours can be utilised to create impactful POP, package, poster and so on that makes big



Studio Photographs, Photo Books, etc.

The wide colour-gamut toner used by AccurioPress C83hc/C73hc utilises colour materials featuring greater saturation and brightness than conventional CMYK toners

- Enabling realisation of smooth skin tones with reduced skin texture roughness and less graininess
- Making it ideal for studio photograph and photo book printing.
- High-quality prints can also be supplied for items such as small-lot cosmetics or apparel catalogues

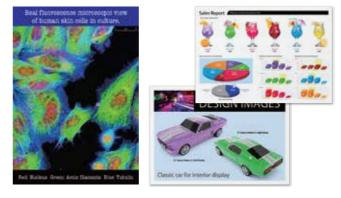
Nature Photographs, Apparel Catalogues, etc.

Addition to the conventional CMYK colour gamut, one of the greatest features of AccurioPress C83hc/C73hc is its ability to reproduce colours difficult to realise using a CMYK printer such as sunset purples, the pink of flowers, high-key greens and blues. This makes it possible to express the intent of photographers and designers, for example, with greater fidelity in prints. Moreover, prints of items such as apparel catalogues or fashion photographs can be supplied with colours close to the originals.



Academic Reports, Analytical Photographs, CG, Office Documents, etc.

Because images seen on screen, such as office documents and CG, are configured with RGB, some colours cannot be reproduced with conventional CMYK printers because they have a narrow colour gamut. High Chroma Toner, however, is capable of reproducing colours closer to the image seen on screen and thus also demonstrates its prowess for presentation documents.



Designs, Illustrations, Coterie Magazines, etc.

Wish to use impactful colours on packages, but hesitate to do so because such colours cannot be produced with ordinary printing. At times like this, with AccurioPress C83hc/C73hc, small lots can be printed with abundant colour reproduction and high productivity using preferred colours. Prints faithfully reproduce the colours that satisfy the creator's particular preferences for animation drafts, illustrations or coterie magazines featuring a wide variety of colours such as purples and bright greens.



Various screens and smooth gradation owing to sophisticated dot control

Best suitable screen can be selected from various screens available for AccurioPress C83hc/C73hc. Dot screen x 6 types, line screen x 3 types, FM screen x 3 types, total 12 screens are available for choice depending on the application or purpose.

Business Cards, Shop Cards, POPs, DM, etc.

The excellent spot colour reproduction with the wide colour gamut provides bright and clear company logo colours for name card and shop card especially for light blue and green. AccurioPress C83hc/C73hc provides the capability to create items such as impactful business cards or POPs using colours not often seen. AccurioPress C83hc/C73hc enables utilisation of colours that users have hesitated to use in printing up to now, realising the ability to supply distinctive printing services. Moreover, differences between colours on monitor screens and prints can be minimised when approaching customers with DMs or cross media.



Regular Prints, Catalogues, etc.

Because it also covers most of the CMYK colour gamut, High Chroma Toner enables the creation of beautiful prints of ordinary CMYK files with ease simply by applying CMYK profiles.





Automated adjustments to maintain the highest quality

Using the Intelligent Quality Optimiser [IQ-501] (option), it is now possible to automatically perform colour / front-to-back registration adjustments, thus considerably reducing the time required for adjustments and contributing to higher operation rate for production. Measurements and inputs performed manually in the past are no longer necessary. Less human intervention leading to fewer human errors enables the consistent provision of high-quality print products.

In addition, colour reproduction and front-to-back registration are monitored and controlled in real time during printing operation. Consistent realisation of high-quality print contributes not only to the reduction of print waste, thus reducing costs, but also to enhanced customer trust.


Hybrid colour measurement

The IQ-501 is furnished with two scanners, enabling measurements for front-to-back registration in one pass. Measured data is used for various auto adjustments and converted into density values for real-time adjustments. Konica Minolta's spectrophotometer, which has won acclaim for its measuring accuracy is furnished. Hybrid colour measurement combined with scanners enables colour balance and printer profile adjustments with higher accuracy and in a shorter time.

Spectrophotometer Scanner-2

Colour correction Profile creation

Colour correction
F/B registration adjustment (front)
Profile creation



Scanner 1 • Colour correction (for face down printing) • F/B registration adjustment (back)

Intelligent Quality Optimiser IQ-501

Option required	VI-511 (Image Processing Board)	
Paper size	95 x 139mm to 331 x 488mm	
Paper weight	62 to 350gsm	
Reading width	Max. 350mm	
Power source	100 to 240VAC, 50/60Hz	
Power consumption	Max. 700W (Inc. Connection Option)	
Dimension (W x D x H)	663 x 696 x 1,020mm	
Weight	Approx. 184kg	





Intelligent Quality Optimiser [IQ-501]

Major functions of IQ-501

Auto adjustment functions before production.

- 1. Auto colour adjustment
- •Density balance (unevenness) correction
- Maximum density adjustment
- Colour density control (Density gradation)
- Exact color (Colour gradation)
- Packaged auto colour adjustment (One step operation for above 4 items + machine calibration. 5 items are selectable)
- 2. Auto front-to-back registration adjustment

Real time monitoring & correction during printing

1. Real time colour correction

2. Real time registration correction

Auto printer profile creation





Packaged auto colour adjustment to save the adjustment time.

Real time colour and registration correction realises consistent high auality.

Real-time colour & registration monitoring and correction

Colour tone and front-to-back registration are monitored and automatically corrected in real time without degrading productivity. As a result, colour fluctuations and registration misalignment are controlled to a minimum, which helps provide high quality print products in a stable manner. Stable results are ensured in printing of company logos for which the colour stability is essential, and cards, page numbers of booklet and ruled lines for which accurate positioning is essential. In addition, print waste caused by instable colour and registration is minimised, contributing not only to cost reduction but also to improve customer trust.



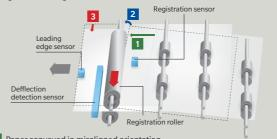
CMYK and RGB+gray(3C) are alternately printed on the margin of the printed sheets. Registration marks are automatically printed on both sides of the sheet to check registration.

Technologies to support the consisten quality

High precision registration mechanism

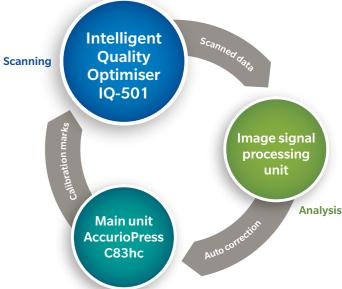
A registration swing mechanism capable of highly accurate detection of paper misalignment and skew is furnished, realising a professional finish for duplex printing that needs to be accurate for use in additional printing and for trimming/bookbinding. The mechanism also automatically corrects paper-feeding misalignment in the main unit tray, contributing to both improved quality and higher productivity. Paper conveyed in misaligned orientation is pressed against the registration roller to correct the misalignment, while the registration swing mechanism moves shifted paper into the correct position.

Registration Swing mechanism



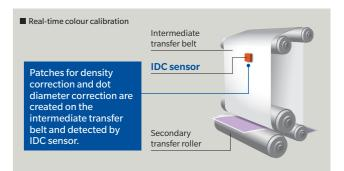
- 1 Paper conveyed in misaligned orientation
- 2 The paper position is corrected by reversing the roller and pressing it against the paper.

3 When the defflection detection sensor detects paper offset, the registration roller shifts sideways to correct the alignment.



Real-time image optimisation with IDC sensor

This function controls image stability in short intervals during continuous printing by detecting density correction patches and dot diameter correction patches created on the intermediate transfer belt furnished with an IDC sensor, delivering stable high quality for a wide range of densities through 2 types of density calibration. Reducing print waste relating to colour reproduction helps not only to reduce production costs but also to enhance customer trust. *Operates only when the image stability priority setting is enabled.



Excellent versatility

Expanded heavy paper compatibility to 350gsm

With the wide paper weight compatibility, print services including thick paper packages, tags, DMs, sales promotion tools are greatly expanded. The air suction paper feed mechanism incorporated in the feeder enables reliable feeding of thick paper that causes a high transport load. In addition, the enhanced paper catalogue function enables printing on a variety of paper types with ease.





ication fo thick paper. Package samples, name cards, DM, tag, simple photo book. stand menu, promotion materials, etc.

Enhanced banner printing (up to 1,300mm) and auto duplex banner printing

A4/Letter x 6-up is possible due to the banner printing capability of 840mm or longer, enabling production of A4 x four-fold catalogues and book jackets for A4 landscape booklets, etc. at high productivity that far exceeds large format inkjet printers. In addition, an auto duplex banner printing function is available that can accept a maximum of 762mm long, allowing efficient print work for the production of A4/letter size tri-fold menus, pamphlets and catalogues. These superior features help differentiate print services from others.



Envelope printing

Using an Envelope-dedicated Fusing Unit [EF-103], stable and high quality envelope printing is achieved, even when performing high speed printing. In addition, inexpensive, center-glued universal envelopes can be used thanks to less difference in glossiness on the overlapped area, contributing to a reduction of overall printing cost as well.



Newly adopted options for effective banner printing

The newly-adopted LU-202XLm that can continuously feed max. 1,000 sheets of 762mm banner format enables efficient banner printing including book covers, three-fold menus, etc. In addition, connecting the optional "MK-740m" enhances operability during high volume output.

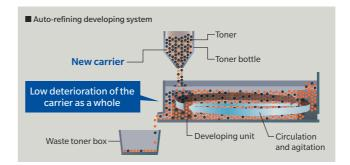




Technologies to support the versatility & high quality

Stabilised developer activity reduces image degradation

A new carrier is supplied together with the toner to refresh the carrier in the developer, stabilising the developer condition to maintain high image quality throughout the system lifetime. This auto-refining system is available for all four colours, realising highly stable and quality image reproduction in full colour printing. The longer developer life also minimises downtime.



Sophisticated media handling by new relay unit RU-518

Major functions of RU-518

• Real-time curl adjustments • Detailed curl adjustments in 20 steps. • Enhanced curl adjustments for thin paper • Newly-added paper jam purge function • Furnished with paper cooling function

Real time curl adjustment

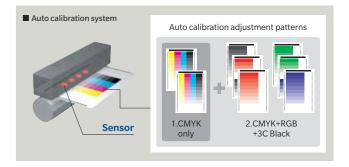
Real-time curl correction is made possible by adding a Relay Unit [RU-518] to the system. Paper curl can be adjusted very precisely in 20 steps. This provides flat surface prints without interrupting print operation, and reduces the workload and waste in post-processing.





Auto-calibration system

An output paper density adjustment function to correct gradation density to match output paper characteristics is equipped. Adjustments are performed using the paper actually used to enable accurate gradation adjustment matched to the paper characteristics. Fifteen different correction values for different paper types or screens can be set. A mode that measures secondary colour (RGB) in addition to CMYK as target colours has been added to further enhance accuracy.





Hybrid decurl system

The hybrid decurling mechanism using two functions can be configured by adding a Humidifier Kit [HM-103] to the Relay Unit [RU-518] on which a mechanical decurler is already mounted in standard. The humidifying function cools down the sheet that was heated in the fusing unit, and provides moisture lost from the sheet back to reduce the stiffness for effective curl adjustment. This not only corrects the curl but also provide an expectation for removal of static electricity, which substantially contributes to the work efficiency in off-line post processing. The replenishing water for the humidifier is easily supplied from upper part of the RU-518 during printing.

High productivity

Productivity – Max. 81ppm/A4*

The productivity of C83hc is enhanced from 71ppm/A4 of C71hc to 81ppm. Paper weight for the rated speed is also improved from 62 to 176gsm of C71hc to 62 to 216gsm. *C83hc

Saddle-stitcher SD-513

The [SD-513] is a saddle-stitcher that is capable of saddle-stitching of 300gsm thick paper (max.12 pages) in addition to volume pages up to 200 pages (64gsm paper for body pages). Expanded functions enable realisation of a highly-polished finish comparable to bookbinder used for offset printing. The booklet-shifting type stapling mechanism is capable of 4-point stapling and is also furnished with functions for such tasks as edge-trimming, multi centre fold and multi tri-fold.

Spine corner forming function

Mounting a Spine Corner Forming Unit [FD-504], it is possible to create spine corners, which provide a high quality finish by reducing swelling of saddle-stitched booklets. Flat-shaped bookbinding also leads to reduction of work space and workload in transportation.

Three-edge trimming function

Use of Trimmer Unit [TU-503] makes it possible to trim both the top and bottom edges of the sheet. Output of full bleed designs is made possible in hybrid use with a fore-edge trimming function that is standard equipment.

Three side trimming function for full-bleed design



Spine corner forming function for flat binding



Creasing function

Use of an optional Creaser Unit [CR-101] enables creasing of up to four lines, which provides a high quality finish with less toner cracking for stand menus and sales promotional tools printed on thick paper.



Creasing function. Up to 4 creases.

Folding unit FD-503

Capable of double parallel and gate fold, as well as normal centre fold, tri-fold, Z fold. Furnished with features useful for producing DMs such as a wide variety of folding functions, and 2 & 3hole punching functions, as well as a sheet-inserter function capable of setting two different insert sheets.



Perfect binder PB-503

Perfectly binds up to 600 pages or up to 30mm thick. Cardstock up to 216 gsm can be used for the cover to realise high-quality bookbinding through advanced paper alignment. In addition, use of Multi-Folding Unit [FD-503] enables insertion of Z fold sheets while perfect binding is in process. This enables flexible bookbinding work owing to the ability to insert A3 size drawing sheets in booklets such as reports and manuals.



Finisher FS-532

The stapling finisher with staple cutter is capable of stapling up to 100*1 sheets. Three sub-options can be mounted to expand the system to enable saddle-stitching, post-insertion and punching, making it possible to perform multiple operations in a small space. *1 Max. 50 sheets for A3

Saddle-stitcher SD-506

Capable of saddle-stitch bookbinding of up to 200 pages and furnished as standard with an fore-edge trimming function, multi centre folding and multi tri-folding functions.





Finisher FS-531/FS-612

The [FS-531] is capable of side stitching of a maximum of 50 sheets, in addition to a side-stitching function, [FS-612] is furnished with a saddle-stitching function and 2 types of folding functions for a maximum paper size of SRA3. If necessary, the system can be expanded to include functions for tasks such as punching and cover sheet insertion.

Large capacity stacker LS-506

Up to two units can be installed side-by-side for a total ejection capacity of 10,000 sheets. Finished documents can be taken out with the cart as they are for ease of transport to the next process. A sample ejection function allows quality checks to be performed during large volume printing.

Large capacity output tray OT-510

Output tray to accept maximum 4,200 sheets stack. Abundant paper stack capacity helps improve the efficiency in the off-line workflow where post-processing is a main work.

High capacity paper handling

Maximum paper feeding capacity is increased to 15,390 sheets by connectable [PF-707m]*1 that is more than two times of C71hc (7,500 sheets). These improvements responds for demands of high volume jobs and short turnaround.

	Main Unit	PF-707m	PF-707m	PF-707m
Upper tray	500 sheets	1,390 sheets	1,390 sheets	1,390 sheets
Middle tray	_	1,390 sheets	1,390 sheets	1,390 sheets
Bottom tray	1,000 sheets	1,850 sheets	1,850 sheets	1,850 sheets
Total	1,500 sheets	4,630 sheets	4,630 sheets	4,630 sheets
Max. paper feed capacity: 15,390 sheets				heets

*1 Optional * All capacities are calculated based on 80gsm











Usability

Konica Minolta Image Controller [IC-605] *Optic

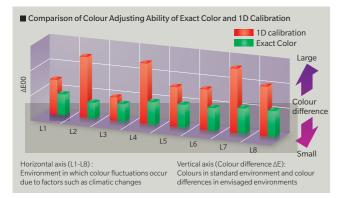
■ Job control/editing is enabled also from the main unit control panel

Allows job management including job ticketing and pagination with intuitive operation. Tone curves can be also adjusted in a similar manner to that of Color Centro. In addition, connecting a USB mouse provides an operational environment similar to a PC.



Color Centro (Colour Management Utility)

Equipped with Exact Color, which performs high-precision 3D calibration, realising a major improvement in colour adjustment capability over conventional 1D calibration. Work, editing, setting and other tasks relating to colours matched to the main body can be performed, such as colour adjustment, creation of colour profiles and simulations. These functions are also available for RIP files.



Equipped with APPE 4.6 (optional)

Equipped with Adobe's APPE 4.6 (Adobe PDF Print Engine 4.6), which directly processes PDF files without having to access a printer driver for appropriate transparent effects.



AccurioPro Print Manager

Using the web browser, the job management through sophisticated interface is made available. An easy-to-use interface having a high degree of affinity with the main body panel and printer driver supports more efficient operation. In addition, tone curve adjustment function for each job (or each page) is available.

Alexandrea Australia	
and a second and a s	
A 44 COLOR 10 COLOR 1	Concerning of the second se
A COMPANY NAMES OF TAXABLE PARTY.	1 100 COL 10 COL
and the second s	COLUMN TWO IS NOT THE OWNER.
The second Add Second	a
- O Date sand	C CONTRACTOR
w co li set minut	
ar per listent	- 1 110 V 10
	· · · · · · · · · · · · · · · · · · ·
	A CONTRACTOR OF
A the local films	Notice 11
-Or	80
<u>O</u> 1	and the second se
energy and the second s	Operation Area
	100 C
A Are distant	April at
	iner 1/a-1
an Priday TE	
00.577	T 🗠 🗛

■ JDF compatibility

Thanks to compatibility with JDF, a standard format for the display and transfer of jobs between printing processes, the operator can use familiar CTP workflow RIPs such as APOGEE, EQUIOS and Prinergy*¹ for a hybrid workflow with a seamlessly connected offset printer. Digital printing thus becomes an offset printing option that enables more flexible handling.

*1 "APOGEE" is a product of Agfa-Gevaert N.V. "EQUIOS" is a product of SCREEN Graphic and Precision Solutions Co., Ltd. "Prinergy" is a product of Eastman Kodak Company.

AccurioPro HotFolder

AccurioPress is equipped with a hot-folder utility that further enhances work efficiency and is ideal for automatic processing of items such as documents that need to be printed regularly and documents that can only be handled by specific printing processing. The hot-folder utility contributes to reduction of manpower required for job registration as well as of processes need to be performded by the operator.



Files are automatically processed and output to the printer in accordance with hot folder set conditions.

Fiery Print Controller [IC-313/IC-417]

■ High speed processing & high quality

Realises both RIPping at 1200dpi × 8bit and high speed processing. With a wide range of colour profiles, flexible colour management is made possible.

Colour management

IC-313/417 performs colour management for each CMYK, RGB and spot colour space irrespective of the application or file format, making it ideal for colour management matched to purposes such as proofing and production of final deliverables.

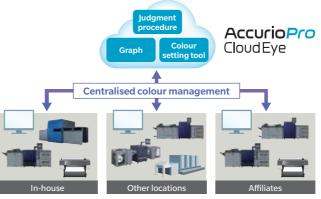
Equipped with APPE 4.4

Equipped with a new APPE 4.4 (Adobe PDF Print Engine 4.4), which supports transparent effect processing of PDF files as standard*¹. *1 Supported only by [IC-313]

Improves the productivity / cost by optimising the workflow

AccurioPro Cloud Eye *Scheduled in 20

Konica Minolta's cloud colour management system enables centralised colour management of printers at multiple locations (in-house offices and factories, affiliates' facilities, etc.) via cloud. The colour reproduction of all connected printers, of wide-ranging models, is accurately monitored without requiring special skills.



Centralised colour management for multiple locations via cloud.

OpenAPI/IWS supported

Supports bizhub Connector that enables linkage to office machines. Adding and registering the application in the main unit allows the operation panel on the main unit to connect to various cloud-based services^{*1} and SharePoint Server^{*2}, realising a linkage with external services including upload of scanned data and direct print. In addition, incorporated OpenAPI ver. 4.7 allows utilisation of solution applications including authentication, charging and ubiquitous printing, etc.

*1 Google Drive, Gmail, Evernote *2 SharePoint Server 2007/2010/2013/2016



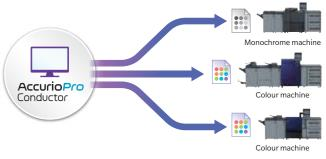
Command WorkStation

Efficiently manages jobs from a PC on the two screens of Job Center and Device Center.

AccurioPro Conductor

*Optional

Unified management of multiple printers together with automated operation of various functions helps substantially improve work efficiency, allowing seamless processing of print jobs that are different in profile and purpose. In addition, a function is also available to automatically print only the monochrome pages of the document on a low cost monochrome printer, contributing to a reduction in overall print cost.



Ecological Design

Energy-saving design

In addition to the energy-saving performance targeted by Simitri HD^E, an optimised fusing process reduces fusing temperatures to reduce energy use.

Environmentally considerate materials

Using a high combination of recycled resins and bioplastics, resources are effectively used and environmentally considerate materials are actively employed. A lead-free shaft is also adopted to protect the environment as well as the user's health.